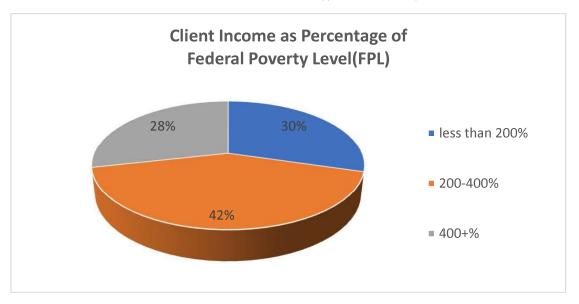
CLIENT DATA FROM FOUR LLLTS

AVG #	Total Clients	Total Consults	Total Clients		Percentage y Level(FPL		AVG % Clients of
practice	retained	only	Assisted	less than 200%	200-400%	400+%	color
52	353	209	562	30%	42%	28%	30%

Type of Service Provided by LLLT to Cli	ent*
Divorce or Legal Separation with Children	146
Divorce or Legal Separation without Children	86
Child Support Modification	31
Parenting Plan Modification	15
Establish Parenting Plan/Child Custody	45
Paternity	2
Non-Parental Custody	2
Domestic Violation Protection Order	10

^{*} Total does not match total clients retained, due to difference in types of service reported



Legal Regulation Innovation Table

Locale	Rules and Innovation
	United States
Utah	LPP – Licensed Paralegal Practitioner - several already licensed ¹
	Office of Legal Services Innovation - Regulatory Sandbox: now active ²
Arizona	LP - Legal Paraprofessionals – adopted by Supreme Court ³
	Non-Lawyer Law Firm Ownership ⁴
Minnesota	Legal Paraprofessional Pilot Project - runs March 2021-March 2023 ⁵
California	Paraprofessional Program - Licensing Requirements adopted February 2021 ⁶
Colorado	Paraprofessionals and Legal Services (PALS) Subcommittee - actively working on pilot project for LPPs ⁷
North Carolina	North Carolina Legal Technician – proposed to NC Supreme Court, presented March 23, 20218
Oregon	Paraprofessional Licensing Implementation Committee - actively working to define license; approved by OR BOG in 2019 ⁹
New York	Court Navigators - since 2014 ¹⁰ , proposed training social workers to provide legal services, expanding role of navigators Dec 2021 ¹¹
New Mexico	Court Navigator Pilot Program – adopted by Order No. 19-8110 ¹²
Illinois	Licensed Paralegal – Optimizing Committee of Bar proposed rule September 28, 2020 ¹³
Connecticut	State of the Legal Profession Task Force – exploring limited licensing ¹⁴
Florida	Advanced Florida Registered Paralegals – delegated for further study by FL BOG ¹⁵
Montana	A task force is exploring limited licensing ⁸

¹ https://www.utcourts.gov/legal/lpp/

 $\label{localization} \frac{force\#:\text{``:text=The\%20CBA\%20has\%20convened\%20a,and\%20better\%20manage\%20legal\%20dockets.\&text=To\%20accomplish\%20these\%20goals\%2C\%20the,include\%20\%EF\%BB\%BFfive\%20sub\%2Dcommittees$

² <u>https://sandbox.utcourts.gov/</u>

³ https://www.azcourts.gov/Licensing-Regulation/Legal-Paraprofessional-Program

⁴ https://www.azcourts.gov/Licensing-Regulation/Alternative-Business-Structure

⁵ https://www.mncourts.gov/Implementation-Committee.aspx

⁶ https://paraprofessional.osbar.org/files/Paraprofessional-Program-Licensing-Requirements-Adopted-February-2021-1.pdf

⁷ https://www.coloradosupremecourt.us/AboutUs/Subcommittees.asp

⁸ https://ncbarblog.com/pd-limited-licensing-proposal-watch-the-presentation-to-the-state-bar-on-mar-23-2021/

⁹ https://paraprofessional.osbar.org/

¹⁰ https://www.nycourts.gov/courts/nyc/housing/rap.shtml

¹¹ https://www.nycourts.gov/LegacyPDFS/publications/RWG-RegulatoryInnovation Final 12.2.20.pdf

¹² https://iaals.du.edu/blog/new-mexico-implement-court-navigators-pilot-program

¹³ https://chicagobarfoundation.org/pdf/advocacy/task-force-report.pdf

¹⁴ https://www.ctbar.org/members/sections-and-committees/task-forces/state-of-the-legal-profession-task-

¹⁵ https://www.floridabar.org/the-florida-bar-news/advanced-florida-registered-paralegals-plan-gains-conceptual-approval-from-bars-rules-committee/

Legal Regulation Innovation Table

Virginia	A task force is exploring limited licensing ⁸					
Pennsylvania	A task force is exploring limited licensing ⁸					
Vermont	A task force is exploring both document preparers and limited licensing ⁸					
Nevada	Document Preparer Program, licensed legal document preparers - since 2013 ¹⁶					
	Canada					
British Columbia	Licensed Paralegal Task Force Innovation Sandbox ¹⁷					
Ontario	Licensed Paralegals, now considering Family Legal Service Providers (FLSP) ¹⁸					
Manitoba	Manitoba Special Committee on Alternative Legal Services Providers ¹⁹					
Nova Scotia	Public Navigator Program ²⁰					
Saskatchewan	Investigating limited licensing ²¹					

https://www.leg.state.nv.us/nrs/NRS-240A.html
https://www.lawsociety.bc.ca/our-initiatives/innovation-sandbox/
https://lso.ca/about-lso/initiatives/family-law-action-plan
https://lawsociety.mb.ca/about/lsm-initiatives/alternative-legal-services-providers/
https://www.legalinfo.org/navigator/public-navigator-training
https://www.lawsociety.sk.ca/initiatives/access-to-justice/future-of-legal-services/

Sunset

			1	LLLT DR	Α	FT BUS	IN	IESS PL	41	I FOR D	IS	CUSSI	01	ONLY	′							
REVENUE		FY 2020		FY 2021		FY 2022		FY 2023		FY 2024		FY 2025	ı	FY 2026		FY 2027		FY 2028		FY 2029		FY 2030
Grants	\$	-	\$	-	\$	-	\$	-	\$	-	\$	-	\$	-	\$	-	\$	-	\$	-	\$	-
License Fee	\$	7,203	\$	12,382	\$	15,388	\$	16,638	\$	20,047	\$	23,168	\$	23,811	\$	24,264	\$	24,725	\$	25,195	\$	25,675
LLLT Education Fee (CLEs and practice at	\$	9,580	\$	2,319	\$	-	\$	-	\$	-	\$	-	\$	-	\$	-	\$	-	\$	-	\$	-
Exam Application Fee	\$	5,355	\$	17,955	\$	15,750	\$	-	\$	-	\$	-	\$	-	\$	-	\$	-	\$	-	\$	-
Waiver Application Fee	\$	150	\$	-	\$	-	\$	-	\$	-	\$	-	\$	-	\$	-	\$	-	\$	-	\$	-
MCLE LATE FEE	\$	150	\$	300	\$	300	\$	450	\$	450	\$	600	\$	600	\$	750	\$	750	\$	750	\$	750
Education approval fee (core education)	\$	-	\$	-	\$	-	\$	-	\$	-	\$	-	\$	-	\$	-	\$	-	\$	-	\$	-
TOTAL REVENUE	\$	22,438	\$	32,956	\$	31,438	\$	17,088	\$	20,497	\$	23,768	\$	24,411	\$	25,014	\$	25,475	\$	25,945	\$	26,425
DIRECT COSTS		FY 2020		FY 2021		FY 2022		FY 2023		FY 2024		FY 2025	- 1	FY 2026		FY2027		FY 2028		FY 2029		FY 2030
LLLT Board	\$	5,656	\$	2,450	\$	1,200	\$	1,236	\$	1,273	\$	1,311	\$	1,351	\$	1,391	\$	1,433	\$	1,476	\$	1,520
LLLT Outreach	\$	1,507	\$	-	\$	-	\$	-	\$	-	\$	-	\$	-	\$	-	\$	-	\$	-	\$	-
LLLT Exam Writing	\$	8,373	\$	6,287	\$	9,000	\$	-	\$	-	\$	-	\$	-	\$	-	\$	-	\$	-	\$	-
Facility, Parking and Food (LLLT Exam)	\$	-	\$	-	\$	-	\$	-	\$	-	\$	-	\$	-	\$	-	\$	-	\$	-	\$	-
Staff Travel/Parking	\$	102	\$	-	\$	-	\$	-	\$	-	\$	-	\$	-	\$	-	\$	-	\$	-	\$	-
LLLT Education	\$	-	\$	-	\$	-	\$	-	\$	-	\$	-	\$	-	\$	-	\$	-	\$	-	\$	-
Postage	-		-		-		-		-		-		-		-		-		-		-	
Licensing Forms	\$	-	\$	4		5	_	-	\$	-	\$	-	\$	-	\$	-	\$	-	\$	-	\$	-
TOTAL DIRECT COSTS	\$	15,638	\$	8,741	\$	10,205	\$	1,236	\$	1,273	\$	1,311	\$	1,351	\$	1,391	\$	1,433	\$	1,476	\$	1,520
NET DIRECT INCOME/LOSS	\$	6,800	\$	24,215	\$	21,233	\$	15,852	\$	19,224	\$	22,457	\$	23,061	\$	23,623	\$	24,042	\$	24,470	\$	24,905
INDIRECT COSTS		FY 2020		FY 2021		FY 2022		FY 2023		FY 2024		FY 2025	ı	FY 2026		FY2027		FY 2028		FY 2029		FY 2030
Salary and benefits	\$	136,939.00	\$	88,451.00	\$	17,157.12	\$	17,671.84	\$	18,201.99	\$	18,748.05	\$	19,310.49	\$	19,889.81	\$	20,486.50	\$	21,101.10	\$	21,734.13
Other indirects	\$	38,688.00	\$	23,292.00	\$	6,125.98	\$	6,309.76	\$	6,499.06	\$	6,694.03	\$	6,894.85	\$	7,101.70	\$	7,314.75	\$	7,534.19	\$	7,760.21
TOTAL INDIRECT COSTS	\$	175,627.00	\$	111,743.00	\$	23,283.11	\$	23,981.60	\$	24,701.05	\$	25,442.08	\$:	26,205.34	\$	26,991.50	\$	27,801.25	\$	28,635.28	\$	29,494.34
NET INCOME/LOSS (all revenue and direct and indirect costs as currently calculated)	5 (168,827.00)	\$	(87,528.19)	\$	(2,049.98)	\$	(8,129.42)	\$	(5,476.82)	\$	(2,985.22)	\$	(3,144.46)	\$	(3,368.91)	\$	(3,759.11)	\$	(4,165.63)	\$	(4,589.06)
Salaries and Benefits Base	\$	102,193.28	\$	83,287.00	\$	85,785.61	\$	88,359.18	\$	91,009.95	\$	93,740.25	\$	96,552.46	\$	99,449.03	\$	102,432.50	\$	105,505.48	\$ 1	108,670.64
FTE's		1.34		1		0.20		0.20		0.20		0.20		0.20		0.20		0.20		0.20		0.20
Overhead Base	\$	28,871.64	\$	29,737.79	\$	30,629.92	\$	31,548.82	\$	32,495.29	\$	33,470.15	\$	34,474.25	\$	35,508.48	\$	36,573.73	\$	37,670.94	\$	38,801.07

Sunset

Assumptions:

- 1. No new examinees or LLLTs after 2022; 89 LLLTs paying full annual licensing fees starting 2025, 10 paying \$120 annual inactive fee
- 2. 3% annual increase in LLLT Board expenses
- 3. 2% annual license fee increase (Social Security Cost of Living Adjustment (COLA) average over last 20 years (2001 2020) is 2%)
- 4. Salaries & Benefits Base and Overhead Base includes 3% annual increase

' Law
<u>~</u>
≔
⋤
=
Ε
ш.
\Box
.=
рυ
ing
.=
S
⊆
9
<u>.0</u>
≔
<u>•</u>
3
\subseteq
Ξ
Έ
$\overline{}$
~

			-	č	5		5	בורכוו	5		2	רמיג זוני	2	į	,							
				5	3	- PO		ESSE	4	LELI DRAFI BUSINESS PLAN FOR DISCUSSION UNLT	2	IICCO.						11.00	Sil.			
REVENUE	FY 2020		FY 2021			FY 2022		FY 2023		FY 2024	Œ	FY 2025	FY 2026	36	E.	FY 2027	FY2	FY 2028	Œ.	FY 2029	Ā	FY 2030
Grants	+		↔	ř	₩	1	₩	ı	**	ř	↔	F	↔	i)	₩	ï	↔	T:	↔	1	↔	i i
License Fee	\$ 7,203		\$ 12	12,382	₩	15,388	↔	17,580	*	23,386	₩	30,541	ĕ ₩	38,557	₩	49,252	₩	62,516	**	79,615	↔	39,585
LLLT Education Fee (CLEs and practice at	9,580		\$	2,319	↔	î	↔	ı	₩	t	↔	í	₩	i	*	t	↔	ı	*	ı	↔	i
Exam Application Fee	\$ 5,355		\$ 17	17,955	**	15,750	*	6,300	*	15,750	44	25,125	დ #	31,425	₩	34,725	*	40,800	↔	49,950	**	62,025
Waiver Application Fee	₩	55	₩	i	₩	1	₩	ı	₩	1	↔	í	↔	1	₩	ī	↔	Ţ.	↔	ı	↔	ř.
MCLELATEFEE	\$	150	↔	300	₩	300	*	450	*	450	↔	900	↔	8	*	750	↔	750	↔	750	**	750
Education approvalfee (core education)		"	**	ä	₩	(0	₩	10	**	a	₩	8	**	(i	*	ä	*	(6)	↔	39	**	39
TOTALREVENUE	\$ 22,438		\$ 32,	32,956	S	31,438	S	24,330	S C	39,586	s	56,266	5 70	70,582	S	84,727	\$ 10	104,066	s	130,315	\$ 1	162,360
DIRECT COSTS	FY 2020		FY 2021	-		FY 2022		FY 2023		FY 2024	Œ	FY 2025	FY 2026	26	L	FY2027	FY 2	FY 2028	4	FY 2029	FY2	FY 2030
LLLTBoard	\$ 5,656		\$ 2	2,450	↔	1,200	₩	1,236	₩	1273	₩	1,311	₩	1,351	₩	1,391	↔	1,433	₩	1,476	₩	1,520
LLLT Dutreach	\$ 1,507		*	27.5	**	200	*	200	*	200	₩	200	*	200	↔	200	₩	200	↔	200	↔	200
LLLT Exam Writing	\$ 8,373		⊕	6,287	*	9,000	*	9,000	*	9,000	₩	10,000	#	10,000	₩	10,000	*	10,000	*	10,000	**	10,000
Facility, Parking and Food (LLLT Exam)	*	**	**	1	₩	200	*	200	*	200	↔	200	*	200	₩.	200	↔	200	**	200	*	200
Staff Travel/Parking	₽ *	102	₩.	î	₩.	100 1	*	001	*	0Q1	₩.	001	*	ğ	*	ĝ.	₩.	9	₩	100	₩.	90
LLLTEducation	*		*	ű.	₩	*	↔	1	**	1	₩	1	**	1	↔	4	₩	1	**	1	*	,
Postage	1	ĺ	1		1		1		t		i				τ		ı		i		t	
Licensing Forms		"	↔	4	₩	LO.	**		₩	7	₩	00	₩	유	₩	ξī	↔	19	↔	\$	↔	72
TOTAL DIRECT COSTS	\$ 15,638	0.000	\$	8,741	s	11,005	S	11,041	S	11,080	s	12,119	S 12	12,161	S	12,204	S	12,248	S	12,294	S	12,342
NET DIRECT INCOME/LOSS	\$ 6,800		\$ 24,	24,215	S	20,433	S	13,289	S	28,506	S	44,147	\$ 58	58,421	w	72,523	S	91,818	S	118,020	5 1	150,019
INDIRECT COSTS	FY 2020		FY 2021	1		FY 2022		FY 2023		FY 2024	Œ	FY 2025	FY 2026	26	Œ.	FY2027	FY.2	FY 2028	ē.	FY 2029	FY2	FY 2030
Salary and benefits	\$ 136,939.00		\$ 88,451.00	97	↔	85,785.61	**	88,359.18	# m	91,009.95	\$	46,870.13	\$ 48,2	48,276.23	*	49,724.52	\$ 51	51,216.25	₩	52,752.74	\$ 54	54,335.32
Other indirects	\$ 38,688.00		\$ 23,292.00	2.00	₩	30,629.92	**	31,548.82	*	32,495.29	*	16,735.07	\$ 17,2	17,237.13	₩	17,754.24	\$ 18,2	18,286.87	*	18,835.47	⊕	19,400.54
TOTAL INDIRECT COSTS	\$ 175,627.00		\$ 111,743.00	3.00	S	116,415.53	S	119,908.00	S	123,505.24	\$ 63	63,605.20	\$ 65,51	65,513.36	5 6	67,478.76	\$ 69,5	69,503.12	\$ 7	71,588.21	\$ 73,	73,735.86
NET INCOME/LOSS (all revenue and direct and indirect costs as currently calculated)	\$ (168,827.00)	400	\$ (87,528.19)	8,19)	S	(95,982.40)		\$ (106,619.15)	\$ (6	(94,998,90)		\$ (19,458.50)	\$ (7,0%	(7,092.48)	S	5,044.17	\$ 22,3	22,314.81	\$ 4	46,432.18	\$ 76,	76,282.80
Salaries and Benefits Base	\$ 102,193.28	5000000	\$ 83,287.00	2.00	₩	85,785.61	*	88,359.18	↔	91,009.95	%	93,740.25	\$ 96,55	96,552.46	.ഗ	99,449.03	\$ 102,4	102,432.50	*	105,505.48	\$ 108,	\$ 108,670.64
FTE's	7	1.34		-	200	100	-	1.00	0	1.00		0.50		0.50		0.50		0.50		0.50		0.50
Overhead Base	\$ 28,871.64	4	\$ 29,73	7.79	₩	29,737.79 \$ 30,629.92	**	31,548.82	↔	32,495.29 \$ 33,470.15	eri ↔		\$ 34,474.25	74.25	.ო	35,508.48		\$ 36,573.73		\$ 37,670.94	æ ₩	38,801.07

Continue Licensing in Family Law

			Т.	PROJE	CTION	S			
2021	2022	2023	2024	2025	2026	2027	2028	2029	2030
92	66	108	130	164	206	257	311	369	429
20%	29%	%6	21%	26%	26%	25%	21%	19%	16%
22	20	20	20	75	95	115	120	130	135
235%	-12%	%09-	150%	50%	27%	21%	4%	8%	4%

Licensing Fee % Increase

Examinees

LLLTs

S

301 2% S 287 5% S 273 4% S 263 4% S 253 3% S 245 3% S 238 5% S 234 2% S 229 %0

Exam Application Fee

FL + PR

PR only

FL only

\$300	\$80	\$250
\$300	\$80	\$250
\$300	\$80	\$250
\$300	\$80	\$250
\$300	\$80	\$250
\$300	\$80	\$250
\$300	\$80	\$250
\$300	\$80	\$250
\$300	\$80	\$250

Assumptions

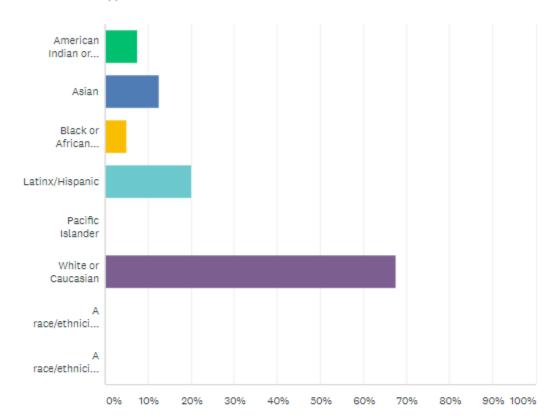
- 47% Exam Passage Rate thru 2024, 50% in 2025, 53% in 2026, 55% in 2027, 58% in 2028, 60% in 2029, & 63% in 2030 with development of training 3% annual increase in LLLT Board expenses
 47% Exam Passage Rate thru 2024, 50% in 20 materials
 - Salaries & Benefits Base and Overhead Base includes 3% annual increase ω.

LLLT Practice Area Course Demographic Survey

Q1

Race/ethnicity (check all that apply)

Answered: 40 Skipped: 0

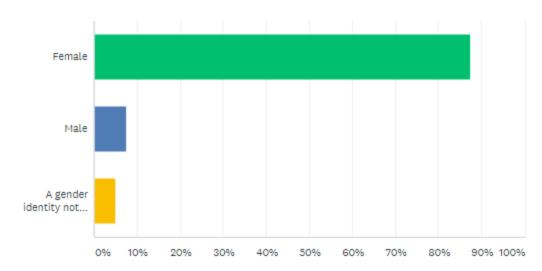


ANSWER CHOICES		RESPONSES	
American Indian or Alaska Native		7.50%	3
Asian		12.50%	5
Black or African American		5.00%	2
Latinx/Hispanic		20.00%	8
Pacific Islander		0.00%	0
White or Caucasian		67.50%	27
A race/ethnicity not listed		0.00%	0
A race/ethnicity not listed	Responses	0.00%	0
Total Respondents: 40			

Q

Gender identity

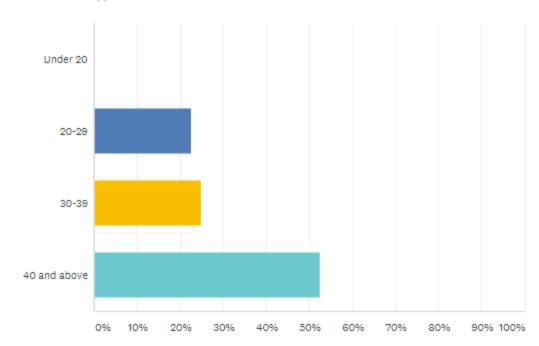
Answered: 40 Skipped: 0



ANSWER CHOICES	RESPONSES	
Female	87.50%	35
Male	7.50%	3
A gender identity not listed	5.00%	2
Total Respondents: 40		

Age range

Answered: 40 Skipped: 0



ANSWER CHOICES	RESPONSES	
Under 20	0.00%	0
20-29	22.50%	9
30-39	25.00%	10
40 and above	52.50%	21
TOTAL		40